# Roca Group

# **BRIC's International Logistics**

Jan 2012

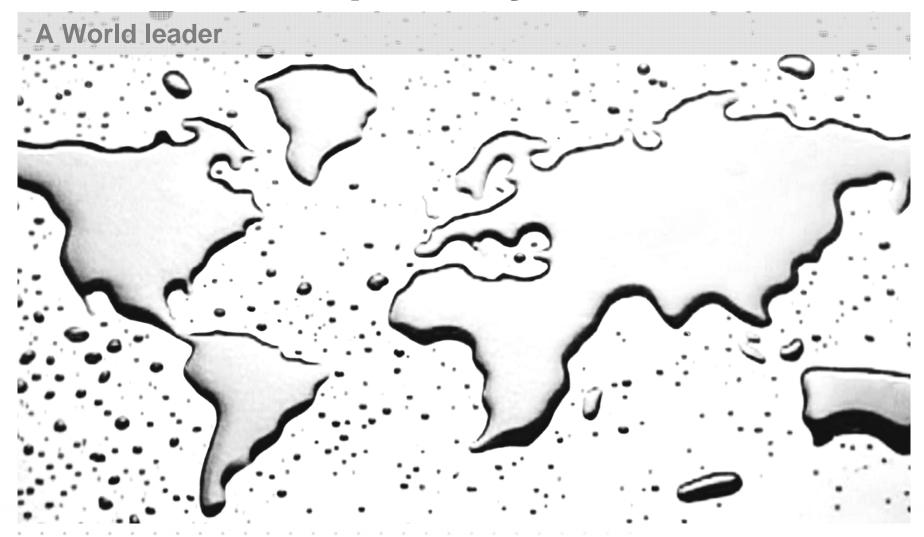


# Agenda

- a. The Group Today
- b. Business Areas
- d. Worldwide presence
- e. Brazil
- f. Russia
- g. India
- h. China



# a. The Group today





# a. The Group today

World leader in the sanitaryware sector.

Active in 135 markets around the globe.

Leader in Europe, Latin America, India and Russia.

Strong presence in China, Middle East, Asia, Australia and Africa.

Currently focusing on the USA.


Turnover in 2011: €1,551 million.

Directly employs 21,000 people worldwide.





World leader in the sanitaryware sector







Roca provides everything needed to fit out a complete bathroom.




Bathubs, Shower Trays, Spas ...













## **Shower toilets**







Roca has ceramic tile factories in Spain, Brazil and China



## Kitchen. Sinks and faucets













### **Our factories locations**







Europa – África (44)

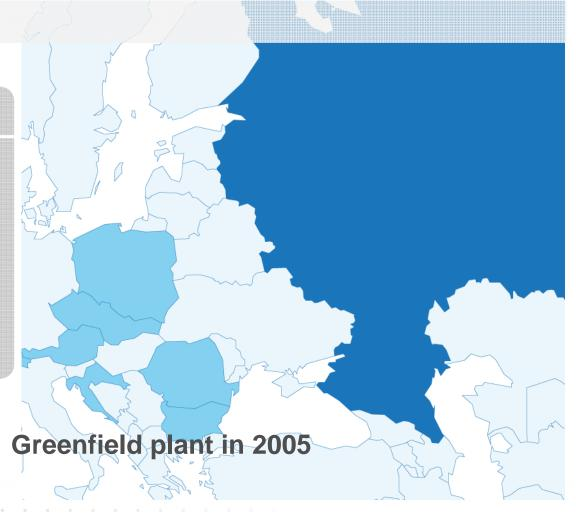
Asia (17)

Latin America (10)



## **Europe - Africa**

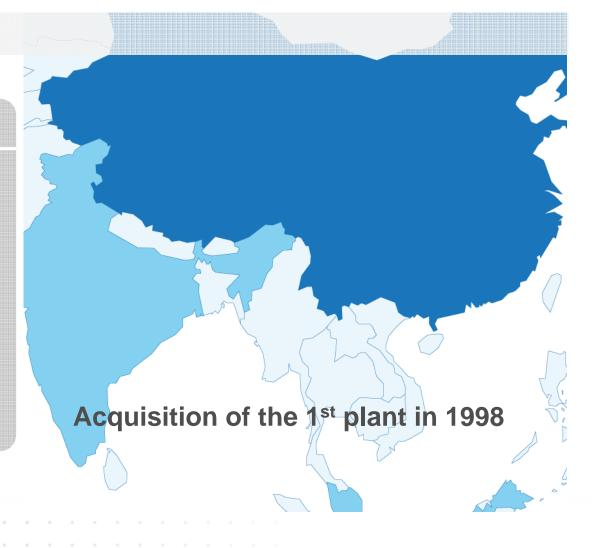
1
1
1
1
3
1





Asia

CHINA	10
Roca	
Foshan	2
Roca Suzhou	
Suzhou	3
Ying	
Foshan	1
Jiangmen	1
Tangshan	2
Cosmic	
Guangdong	1





### Asia

Parryware Roca	
Ranipet	1
Dewas	1
Alwar	1
Perundurai	1
Bhiwadi	1





# **Latin America**

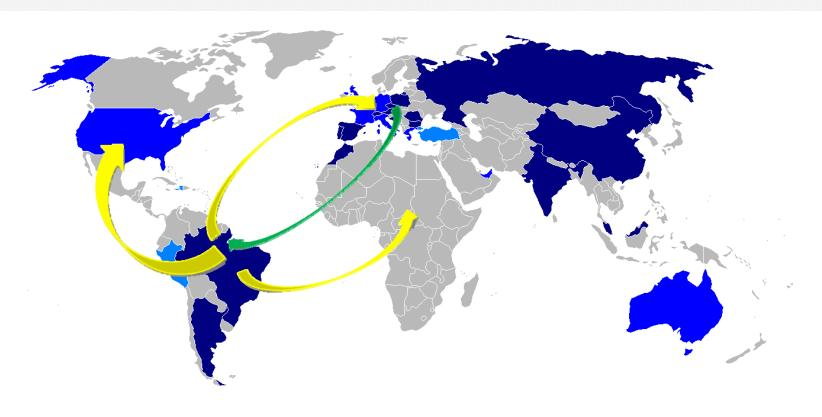
BRAZIL	8
Roca	
Jundiai	2
Recife	1
Serra	1
Sta Luzia	1
Incepa	
San Mateo	1
Campo Largo	2





## **e.** EXPORT / IMPORT – BRAZIL

### **BRAZIL**





## **C.** EXPORT / IMPORT – BRAZIL

#### **BRAZIL**

### comments & trends

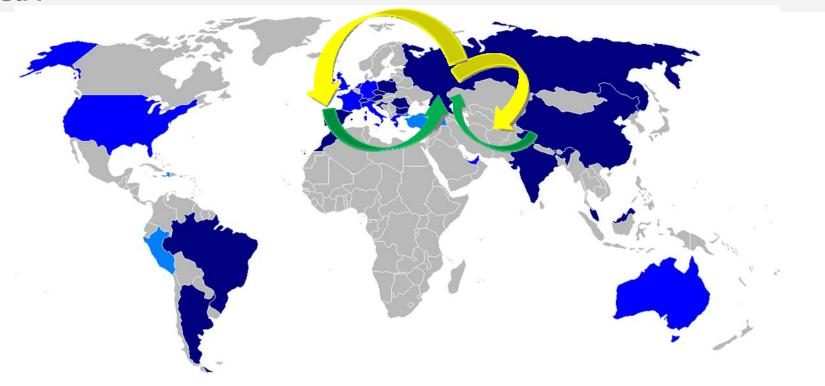
- ✓ Strong import taxes.
- ✓ Particular norms acting as a technical barriers.
- ✓ Strong internal demands for services and goods.
- ✓ Brazil is one of the biggest raw materials exporter.
- ✓ Only export to Brazil, top products
- ✓ Rest, try to develop locally if possible

TRANSPORT COSTS	FREIGHT	TRANSIT TIME	CUSTOM DUTIES
EUROPE - BRAZIL	1.275 €	15 Days	18,0%
BRAZIL - EUROPE	1.750 €	25 Days	7,0%



# f. EXPORT/IMPORT-RUSSIA

### **RUSSIA**





## f. EXPORT / IMPORT - RUSSIA

### **RUSSIA**

### comments & trends

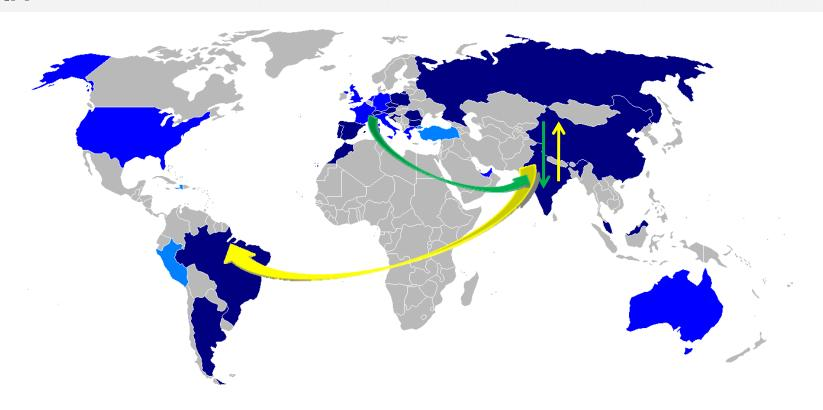
- ✓ Strong import taxes.
- ✓ Particular norms acting as a technical barriers.
- ✓ Strong internal demands for services and goods.
- ✓ Russia is one of the biggest exporters of energy & RM.
- ✓ Try to develop locally if possible

TRANSPORT COSTS	FREIGHT	TRANSIT TIME	CUSTOM DUTIES
EUROPE - RUSSIA	1.700 €	11 Days	15,0%
RUSSIA - EUROPE	850 €	8 Days	7,0%



## **G.** EXPORT / IMPORT – INDIA

## INDIA





## **G.** EXPORT / IMPORT – INDIA

### **INDIA**

### comments & trends

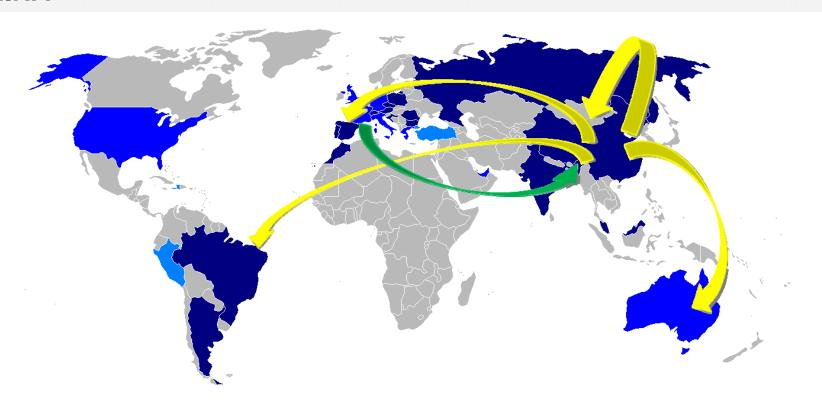
- ✓ Strong import taxes.
- ✓ Particular norms acting as a technical barriers.
- ✓ Strong internal demands for services and goods.
- ✓ India is one of the biggest exporters of IT services.
- ✓ Try to develop locally if possible

TRANSPORT COSTS	FREIGHT	TRANSIT TIME	CUSTOM DUTIES
EUROPE - INDIA	687 €	23 Days	10,0%
INDIA - EUROPE	1.450 €	29 Days	7,0%



# h. EXPORT/IMPORT-CHINA

## CHINA





## h. EXPORT / IMPORT - CHINA

### **CHINA**

### comments & trends

- ✓ Import taxes decreasing, economy very regulated.
- ✓ Great domestic market with strong competition.
- ✓ Local producers moving from ...

No-BRAND



OEM



**BRAND** 

- ✓ China is the factory of the world.
- ✓ Few import barriers, only import luxury products.

TRANSPORT COSTS	FREIGHT	TRANSIT TIME	CUSTOM DUTIES
EUROPE - CHINA	395 €	26 Days	10,0%
CHINA - EUROPE	2.500 €	26 Days	7,0%



# Thank you

